
BIOE 301

Lecture Six



Review of Lecture 5

Health Systems

- What is a health system?
- Goals of a health system
- Functions of a health system

Types of health systems

- Entrepreneurial
- Welfare-Oriented
- Comprehensive
- Socialist

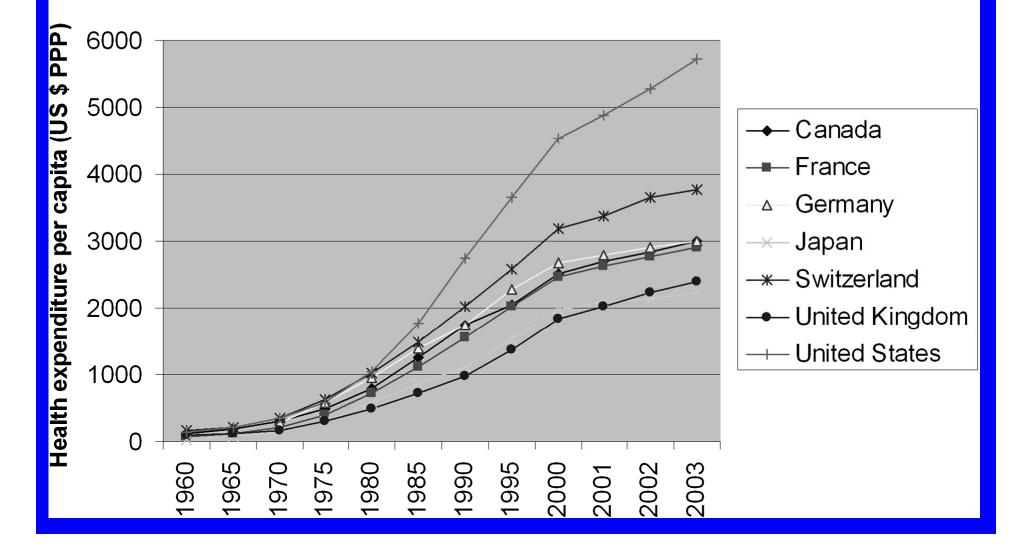
Oregon

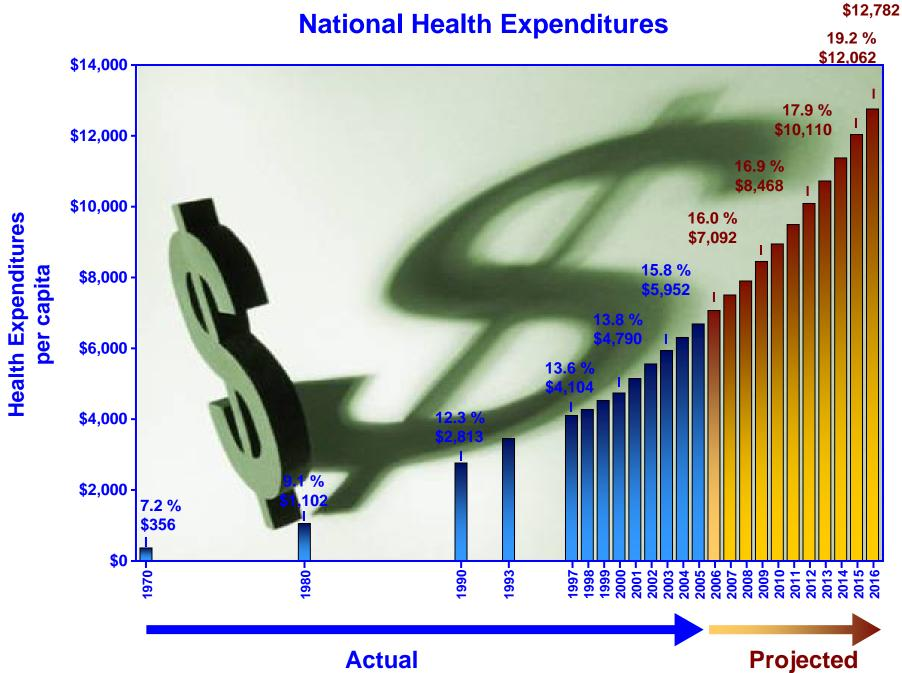
Outline of Lecture 6

- How have health care costs changed over time?
- What drives increases in health care costs?
- Health care reform back to Oregon
- Health care reform since Oregon
 - Clinton plan 1993
 - Obama plan

Rising Health Care Costs

Cost Escalation in Health: 1960-2003





19.2 % \$12.782

Challenge of rising costs

- 23% of Americans report trouble paying medical bills; 61% of these people have health insurance
- 50% of all bankruptcy filings in the USA are partly a result of medical expenses
- 29% of Americans have delayed or failed to seek needed care because of cost concerns
- 70% of uninsured Americans cite cost as the main reason they do not have insurance
- Insurance premiums rose by 9.2%, five times the rate of inflation. The average annual premium for an employer sponsored health plan for a family of four is nearly \$11,000

Challenge of rising costs

- Workers are now expected to pay more of the costs for health insurance and pay more out of pocket for their own care.
- http://people.rice.edu/emplibrary/ACF1004.pdf
- Annual healthcare spending in the USA is 4.3 times the amount spent on national defense
- At the current rate of growth, Medicaid is projected to run out of funds in 2019

What Drives Increases in Costs?

Administrative Costs

- US spends 25-30% of health care budget on administrative overhead
- 27% of US health care workers do "mostly paperwork"
- Canada spends only 10-15%

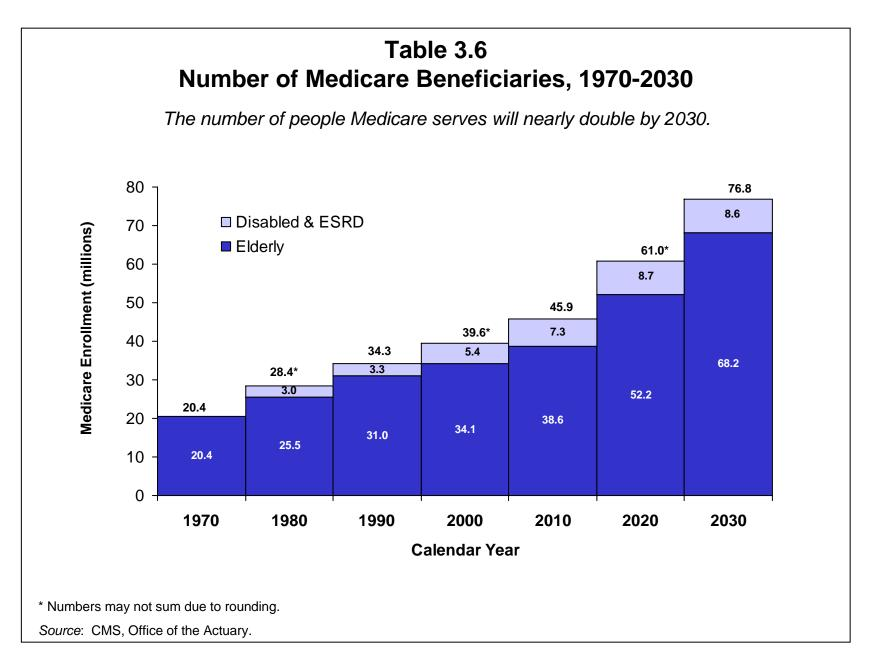
What Drives Increases in Costs?

Aging Population

- Baby boomers" will strain health care system
- Felt most in 2011-2030
- Greatest single demand country has ever faced for long term care

Elderly account for much of health care spending

- 40% of short term hospital stays
- 25% of prescription drug use
- 58% of all health expenditures



Centers for Medicare & Medicaid Services

What Drives Increases in Costs?

Technology

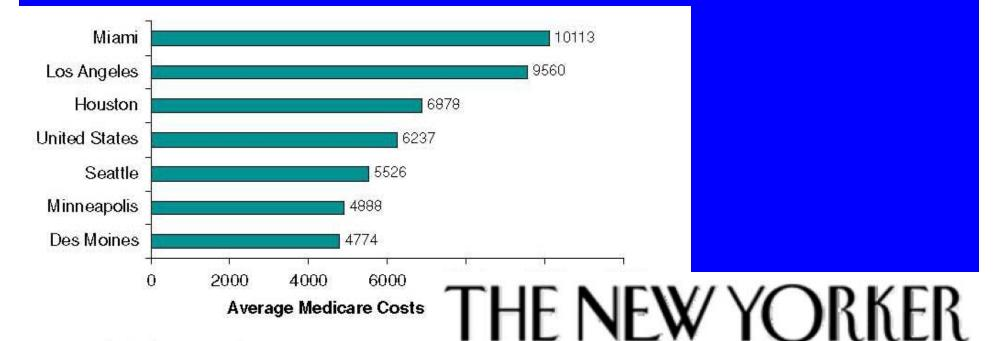
- New technology can increase/reduce health care costs
- From 2001-2002, new technology was responsible for 22% of increase
- Growth in radiology
 - \$175,000 x-ray machines replaced with CT machines (>\$1M)
- Increased utilization of technology increases costs
 - 4X more PTCAs in pts aged 65-74 from 1990-1998

Rates

| Country | Coronary angioplasty procedures per 100,000 population | |
|----------------|--|--|
| United States | 426.4 (2003) | |
| Germany | 301.6 (2004) | |
| Canada | 167.4 (2001) | |
| United Kingdom | 3.4 (2004) | |
| Netherlands | 92.6 (2003) | |
| Country | Number of heart transplants performed in 2005 per 100,000 population* | |
| United States | 0.72 | |
| Canada | 0.54 | |
| Germany | 0.44 | |
| Netherlands | 0.23 | |
| Country | Number of kidney transplants performed in 2005 per 100,000 population* | |
| United States | 5.6 | |
| Canada | 3.6 | |
| Germany | 2.6 | |
| Netherlands | 2.5 | |

zation

Practice Patterns Vary



US lacks a nationally coordinated policy on technology assessment!

ANNALS OF MEDICINE

THE COST CONUNDRUM

What a Texas town can teach us about health care. by Atul Gawande

JUNE 1, 2009

What Drives Increases in Costs?

Prescription Drugs
 Fastest growing category of health spending

Some reasons:

Direct marketing of drugs to the general population (increased costs, increased usage)

Drug company profits

Back to Oregon

- How did Oregon state respond to the rise in health care costs?
 - Coby Howard's death: widespread media coverage
 - John Kitzhaber
 - Former ER physician
 - State senator
 - Governor of Oregon

http://www.morrisverdin.co.uk/Oregonmap.gif



- Oregon cannot afford to pay for every medical service for every person
- Oregon could expand insurance to cover all IF it was willing to ration care

Health Care Reform in Oregon

1989 – Goal of Universal Coverage

- At that time only 42% of low-income Americans were covered by Medicaid
- Bill passed:
 - Mandated private employers provide insurance for employees (never received federal waiver necessary for implementation)
 - Expanded Medicaid to provide coverage for all people in state below federal poverty line
 - Would expand Medicaid coverage by rationing care

Health Care Reform in Oregon

How were services ranked?
 Appointed Health Services Commission

- List of 709 condition/treatment pairs
- First try at ranking
 - 1600 health services
 - Ranked according to cost-effectiveness

CostofTreatment

priorityrating =

NetExpectedBenefit × DurationofBenefit

- Resulted in counter-intuitive ranking
- Negative public reaction

Results of First Ranking

| Treatment | Benefit | Duration | Cost | Ranking |
|-------------------|---------|----------|---------|---------|
| Tooth Capping | .08 | 4 years | \$38 | 371 |
| Ectopic Pregnancy | .71 | 48 years | \$4,000 | 371 |
| Splints for TMJ | .16 | 5 years | \$98 | 376 |
| Appendectomy | .97 | 48 years | \$5700 | 377 |

Some life saving procedures ranked below minor interventions!!

Health Care Reform in Oregon

Back to the drawing board

- Divided 709 condition/treatment pairs into 17 categories
- Ranked categories according to net benefit
 - I Treatment of acute life-threatening conditions where treatment prevents imminent death with a full recovery and return to previous health state
 - 14 Repeated treatment of nonfatal chronic conditions with improvement in quality of wellbeing with short term benefit
- Assigned condition/treatments to categories and ranked within category

Health Care Reform in Oregon

How were services rationed?

- Each session legislature would decide how much \$\$ to allocate to OHP. Draw line –
 - Cover all services above the line
 - Cover no services below the line

Where do they draw the line?

Oregon Health Plan, 1999

| Rank | Diagnosis | Treatment | |
|------|--|----------------------------|--|
| 570 | Contact dermatitis and atopic dermatitis | Medical therapy | |
| 571 | Symptomatic urticaria | Medical therapy | |
| 572 | Internal derangement of knee | Repair/Medical therapy | |
| 573 | Dysfunction of nasolacrimal system | Medical/surgical treatment | |
| 574 | Venereal warts, excluding cervical condylomata | Medical therapy | |
| 575 | Chronic anal fissure | Medical therapy | |
| 576 | Dental services (eg broken appliances) | Complex prosthetics | |
| 577 | Impulse disorders | Medical/psychotherapy | |
| 578 | Sexual dysfunction | Medical/surgical therapy | |
| 579 | Sexual dysfunction | Psychotherapy | |

Did it Work?

No widespread rationing

- Number of services excluded is small and their medical value is marginal
- Benefit package is now more generous than state's old Medicaid system
- Coverage for transplants is now more generous

Did it Work?

- Line is rather fuzzy
 - Plan pays for all diagnostic visits even if Rx is not covered
 - Physicians use this as a loophole
- Has not produced significant savings
 - During first 5 years of operation, saved 2% compared to what would have been spent on old program

Did it Work?

- Coverage was significantly expanded
 - 600,000 previously uninsured were covered
 - State's uninsured rate dropped from:
 - **17% (1992)**
 - **11% (1997)**
 - Number of uninsured children dropped from 21% to 8%
 - Reduced # of ER visits
 - Reduced # of low birth-weight infants
- How did they pay for this?
 - Not from savings from rationing
 - Raising revenues through cigarette tax
 - Moving Medicaid recipients into managed care plans

Political Paradox of Rationing

The more public the decisions about priority setting and rationing,

The harder it is to ration services to control costs.

Oregon 2002

- Oregon economy is weak
- Oregon Senate Special Committee on OHP
 - People qualified for plan would be ranked
 - 1st: Poor pregnant women, children under 6 in families with incomes less than twice federal poverty level
 - 2nd: Adults at 50% of federal poverty line
 - 3rd: Adults at 50-75% of federal poverty line
 - 4th: Adults at 75-100% of federal poverty line
 - 5th: Medically needy (limited income, high medical expenses)
 - Those highest on list would be first to get services
 - Those at the bottom of the list would be first cut
 - <u>http://www.npr.org/news/specials/medicaid/index.html</u>

US Healthcare Reform

Clinton Plan

- President Clinton assembled task force to develop plan for national health reform in 1992
- Proposed: American Health Security Act of 1993
- Ultimately not adopted by Congress

American Health Security Act of '93

- Guaranteed comprehensive health coverage for all Americans regardless of health or employment status
- Control costs through increased competition in healthcare market and through reduced administrative costs
- States would establish regional health alliances which would offer variety of health plans providing comprehensive benefits plan

American Health Security Act of '93

- Employers could offer employees private plans or participate in the regional health alliance
- Medicare would continue
- Medicaid would be replaced by coverage through regional health alliances
- Government employees would by covered by regional health alliances.
- To be financed through payroll taxes

American Health Security Act of '93

Intense debate

- More than half of TV ads sponsored by interest groups (on both sides) were misleading
- No plan was adopted

Health Care Reform Today

Public mood today is similar to that in 1993

- Health care is the 2nd most important issue for government action (economy is #1)
- More than ¾ of Americans support major change in health care system
- More than half favor enactment of national health insurance system



The NEW ENGLAND JOURNAL of MEDICINE

Understanding How Americans View Health Care Reform

Robert J. Blendon, Sc.D., and John M. Benson, M.A.

Health Care Reform Today

- What factors shape views of most Americans about health care reform?
 - People's perception of problems that affect the country
 - Their assessment of their own current life situation
 - Their worries about their own future



The NEW ENGLAND JOURNAL of MEDICINE

Understanding How Americans View Health Care Reform

Robert J. Blendon, Sc.D., and John M. Benson, M.A.

Health Care Reform Today

What does health care reform mean to most Americans?

- Lowering health care costs
- Providing coverage for the uninsured



The NEW ENGLAND JOURNAL of MEDICINE

Understanding How Americans View Health Care Reform

Robert J. Blendon, Sc.D., and John M. Benson, M.A.

Obama Principles for Health Reform

- Reduce long-term growth of health care costs for businesses and government.
- Protect families from bankruptcy or debt because of health care costs.
- Guarantee choice of doctors & health plans.
- Invest in prevention and wellness.

Obama Principles for Health Reform

- Improve patient safety & quality care.
- Assure affordable, quality health coverage for all Americans.
- Maintain coverage when you change or lose your job.
- End barriers to coverage for people with pre-existing medical conditions.
- http://www.npr.org/templates/story/story.php?s toryId=112702582

Comparison of Reform Proposals

<u>http://www.kff.org/healthreform/sidebyside.</u> <u>cfm</u>





SIDE-BY-SIDE COMPARISON OF MAJOR HEALTH CARE REFORM PROPOSALS

Why So Difficult?

The up-front costs of extending coverage are certain and immediate."

"The savings from delivery-system reform are speculative and slow."



The NEW ENGLAND JOURNAL of MEDICINE

Why Paying for Health Care Reform Is Difficult and Essential — Numbers and Rules

Henry J. Aaron, Ph.D.

HR 3200: CBO Estimates of Cost

- \$1.182 trillion over 10 years
 First 5 years:
 - Only spend 17% of total
 - Annual spending in 10th year and after: \$202B
- Setting up health insurance exchanges is hard and time-consuming.



The NEW ENGLAND JOURNAL of MEDICINE

Why Paying for Health Care Reform Is Difficult and Essential — Numbers and Rules

Henry J. Aaron, Ph.D.

HR 3200: How to Pay for It?

| The Cost of Extending Coverage and Various Ways of Paying for It.* | | | | |
|--|------|---------------------|--|--|
| Cost or Revenue Source | 2019 | 2010–2019 | | |
| | | billions of dollars | | |
| HR 3200 | | | | |
| Spending increases to boost coverage | +230 | +1,182 | | |
| Net from taxes on and transfers to businesses to encourage private coverage | -28 | -140 | | |
| Outlay reductions (roughly half from cuts in annual updates in Medicare payments to providers) | -50 | -219 | | |
| Tax increases (mostly income surtax on high-income filers) | -86 | -583 | | |
| Total net increase in the deficit | 65 | 239 | | |
| Administration proposals ("reserve for health care reform") | | | | |
| Medicare and Medicaid savings | | -619 | | |
| Capping value of itemized deductions | -39 | -269 | | |
| Other tax-increase options | | | | |
| Capping exclusion of employer-financed health insurance premiums | | | | |
| From income and payroll tax at 50th percentile, unindexed | -232 | -1,142 | | |
| From income tax only at 75th percentile, indexed according to the consumer price index | -101 | -456 | | |
| From income tax only at 75th percentile, indexed according to medical prices | | -62 | | |
| Increasing alcohol taxes to \$16 per proof gallon | | -61 | | |
| Taxing sweetened beverages 3 cents per 12-oz can | | -50 | | |
| Collecting a 1% value-added tax† | | -1,001 | | |

Health Reform Issues in Developing World

- Urbanization An Emerging Humanitarian Disaster
 - In 2008: Proportion of world's population in urban areas crossed 50%
 - Urbanization is a health hazard for certain vulnerable populations



The NEW ENGLAND JOURNAL of MEDICINE

GLOBAL HEALTH

Urbanization — An Emerging Humanitarian Disaster

Ronak B. Patel, M.D., M.P.H., and Thomas F. Burke, M.D.

Health Risks of Urbanization

- Most people relocate to cities to find work
 When they arrive, often can only afford urban slums
 - Kenya, Brazil, India: 43% or urban residents live in urban slums
 - Bangladesh, Haiti, Ethiopia: 78% of urban residents live in urban slums.

The NEW ENGLAND JOURNAL of MEDICINE

GLOBAL HEALTH

Urbanization — An Emerging Humanitarian Disaster

Ronak B. Patel, M.D., M.P.H., and Thomas F. Burke, M.D.

Health Risks of Urbanization

Increased population density without proper water and sanitation increases risk of transmitting infectious disease

| Childhood Death Rates in Japan versus Rural and Urban Regions of Kenya.* | | | | | |
|--|--------------------|--|--|--|--|
| Location | Infant Mortality | Mortality among Children <5 Yr of Age | | | |
| | no. of deaths/1000 | | | | |
| Japan | 4 | 5 | | | |
| Kenya | | | | | |
| Nationwide | 74 | 112 | | | |
| Rural | 76 | 113 | | | |
| Urban (excluding Nairobi) | 57 | 84 | | | |
| Nairobi (Kenyan capital) | 39 | 62 | | | |
| High-income area | <10 | <15 | | | |
| Informal settlements | 91 | 151 | | | |

Health Risks of Urbanization

- Urban slums can become breeding ground for emerging infectious diseases and potential pandemics
- Urgent Need:
 - Improved systems to collect health data in urban slums
 - Improved health care delivery in urban slums

The NEW ENGLAND JOURNAL of MEDICINE

GLOBAL HEALTH

Urbanization — An Emerging Humanitarian Disaster

Ronak B. Patel, M.D., M.P.H., and Thomas F. Burke, M.D.

Summary of Lecture 6

- How have health care costs changed over time?
- What drives increases in health care costs?
- Health care reform back to Oregon
- Health care reform since Oregon
 - Clinton plan 1993
 - Obama plan